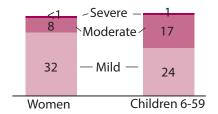


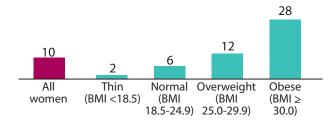
#### **Anemia in Women and Children**

Percentage of women age 15-49 and children age 6-59 months with anemia



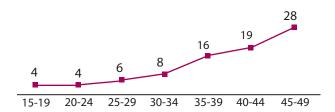
#### **Hypertension by Body Mass Index**

Percent of women age 15-49 with hypertension



#### **Hypertension by Age**

Percent of women age 15-49 with hypertension





For additional information on the results of the 2017 Tajikistan Demographic and Health Survey, please contact:

#### In Tajikistan:

Statistical Agency under the President of the Republic of Tajikistan

17 Bokhtar Street,

Dushanbe, Republic of Tajikistan;

Telephone: 992-372-23-02-45; Fax: 992-372-21-43-75;

Email: stat@tojikiston.com

#### In USA:

The DHS Program 530 Gaither Road, Suite 500; Rockville, MD 20850 USA Telephone: +1-301-407-6500; Fax: +1-301-407-6501 Email: info@DHSprogram.com; www.DHSprogram.com

The funding for the 2017 TjDHS was provided by the United States Agency for International Development (USAID). Additional funding for the survey was provided by the United Nations Children's Fund (UNICEF) and the United Nations Population Fund (UNFPA). ICF provided technical assistance through The DHS Program, a USAID-funded project providing support and technical assistance in the implementation of population and health surveys in countries worldwide.







## 2017 Demographic and Health Survey

**Fact Sheet** 



# Tajikistan

### 2017 Tajikistan Demographic and Health Survey (TjDHS)

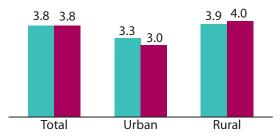
The 2017 Tajikistan Demographic and Health Survey (TjDHS) provides data for monitoring the health situation of the population in Tajikistan. The 2017 TjDHS is the 2nd Demographic and Health Survey conducted in the country. The survey is based on a nationally representative sample. It provides estimates at the national and regional levels, as well as for urban and rural areas.

	Number interviewed	Response rate
Households	7,843	99%
Women 15-49	10,718	99%

#### **Trends in Fertility**

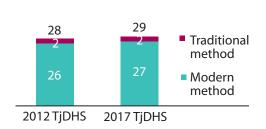
Average number of births per woman for the 3 years before the survey

2012 TjDHS • 2017 TjDHS



#### **Trends in Use of Family Planning**

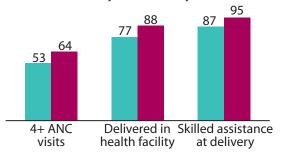
Percent of married women age 15-49 currently using a contraceptive method



#### Trends in Maternal Health Care

Percent of women 15-49 who had a live birth in the 5 years before the survey

2012 TjDHS • 2017 TjDHS

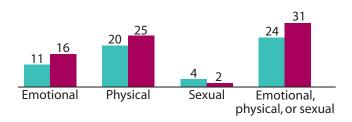


11% of women age 15-49 in Tajikistan have had an *abortion*. This is essentially the same rate as was reported in the 2012 TjDHS.

#### Trends in Women's Experience of Spousal Violence

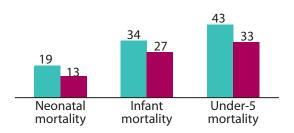
Percent of ever-married women age 15-49 who have experienced each type of spousal violence

2012 TiDHS 2017 TiDHS



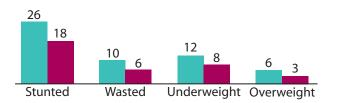
#### **Trends in Childhood Mortality**

Deaths per 1,000 live births for the 5-year period before the survey
2012 TiDHS 2017 TiDHS



#### Trends in Children's Nutritional Status

Percent of children under 5
■ 2012 TjDHS ■ 2017 TjDHS



#### **Trends in Women's Nutritional Status**

Percent of women age 15-492012 TjDHS • 2017 TjDHS

